6-160 Compression Latch

lever actuated, flush



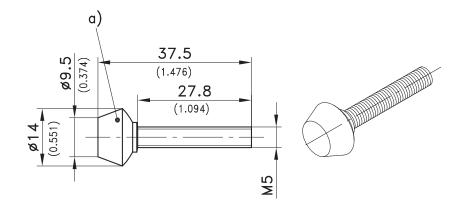
For the installation, the complete latch, including the pre-assembled U-shaped fastening bracket, is installed in the cutout from outside.

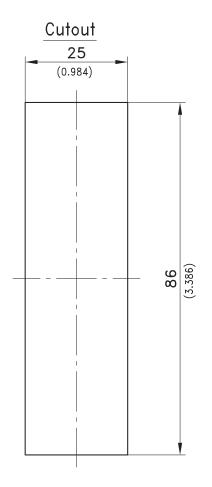
- By rotating the fastening screw from outside, the U-bracket automatically fastens the complete latch.
- In the "closed" position the screw can not be removed.
- The adjusting screw can also be used for retro-adjusting to increase or decrease the sealing pressure.
- Attention: Counternut for the adjusting screw: The standard position of the counternut is underneath the lever. Refer to A). On Request the counternut can be positioned on top of the lever. Refer B). If B) the max H-dimension decreases by about 4mm
- PA version see product system 6-162.
- · Vibration-proof to DIN EN 61373.

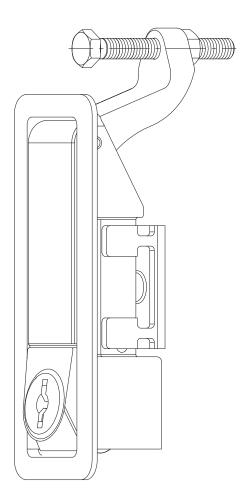
Material:

- Compression Latch: zinc die, black, powder coated
- · Other colors on request!



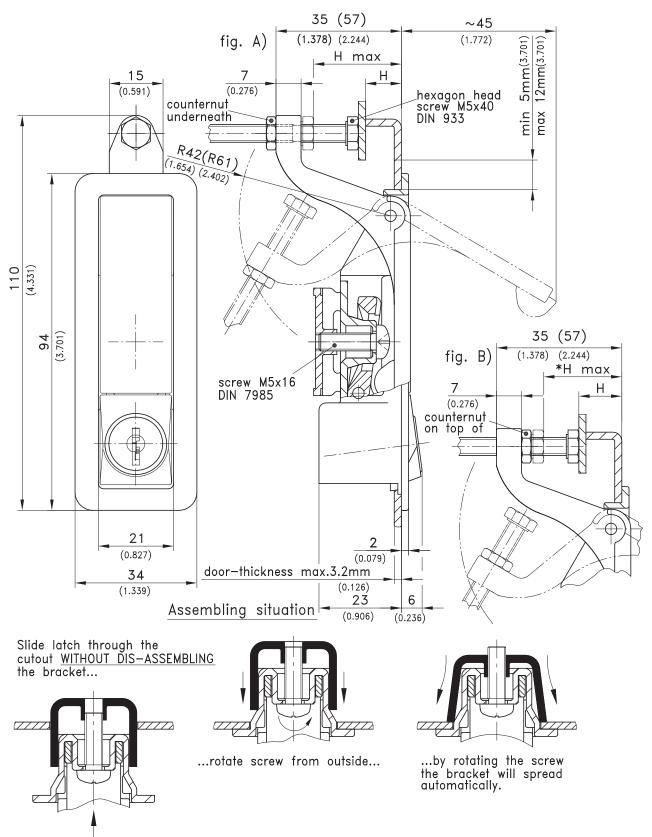






6-160 Compression Latch

lever actuated, flush



Compression Latch	H-dimension from 3 to 24mm 0.118 to 0.945inch	H-dimension from 22 to 46mm 0.866 to 1.811inch
non locking	282-9416	282-9419
keyed alike DIRAK 1333*	282-9417	282-9420
keyed different/mixed*	282-9418	282-9421
* with stainless dust-shutter		
Please order separately:		
a) Screw with rubber buffer	202-1001	202-1001